

Notes for interpreting results presented in this report

This report presents a summary of the 2019-20 Census findings for respondents who indicated that they held a role within Broader Community Services (n=1,505), in the broader workforce that intersects with family violence in Victoria. The broader workforce is defined as those who are sometimes in contact with victim survivors or perpetrators of family violence and are required to deal with the impacts of family violence, despite this not being a significant focus of their role.

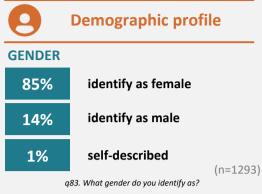
Results have been suppressed where the number of respondents is fewer than 10, and caution should be applied when interpreting results where the number of respondents is low. Care should also be taken with extrapolating results to the population. Results presented as percentages throughout the report may not add up to 100% (particularly where displayed in chart form) due to rounding, or where participants were able to select more than one response.

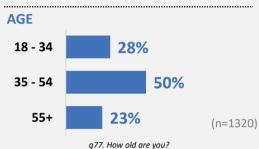
Although this survey was an attempted census of all employees in the broader workforce, to aid in interpretation of results, the researchers have treated the survey data overall as though it is a quasi-random sample. However, it should be noted that accurate population estimates are not available for Broader Community Services due to additional organisation type categories being added into the survey (and subsequently into this report) based on advice received at the sector consultation stage. These additional categories were not accounted for when collating the population estimates, and therefore no confidence intervals may be provided.

This report includes results for individuals who indicated that they worked in an Aboriginal Community Controlled Organisation, Women's Health, Community Health, Dental and other Oral Health, Health Promotion, Children and Family Services, Out-of-home Care, Parenting Services, Alcohol or Other Drug Services, Community Mental Health Services, Housing / Homelessness, Youth Work, Disability Services, Counselling, Employment Services, LGBTIQ Services, Local Council / Local Government, Neighbourhood Houses, Older People (including elder abuse) Services, or Policy, Research and Advocacy.

Broader Community Services

Summary results





YEARS OF EXPERIENCE IN **CURRENT ROLE**



q79. How many years experience do you have working in your current role?

TOTAL ANNUAL INCOME



q78. What is your total annual (individual) income (before tax)?

EDUCATION COMPLETED

9%	Year 11 or below
23%	Year 12
24%	Certificate I-IV
31%	Diploma or Advanced Diploma
46%	Bachelor's Degree
20%	Graduate Diploma / Certificate
28%	Postgraduate Degree
1%	PhD (n=1327)

q81. Which of the following have you completed? (Multiple Response) Although respondents could select multiple options, the results suggest that not all respondents selected every level of their education.

Contact with victim survivors or perpetrators

44%

are in contact with individuals who are experiencing or at risk of family violence, at least weekly

q62a. Experiencing or at risk of family violence

(n=1307)

26%

are in contact with individuals who are perpetrating or at risk of perpetrating family violence, at least weekly

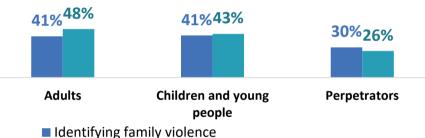
(n=1293)

q62b. Perpetrating or at risk of perpetrating family violence



Confidence identifying / responding to FV

% Very or extremely confident



Responding to disclosures of family violence

(n=1314-1347)

a48a. Identify adults that may be experiencing or at risk of family violence

q48b. Identify children and young people that may be experiencing or at risk of family violence

q48c. Identify individuals that may be perpetrating or at risk of perpetrating family violence

q48d. Respond appropriately to an individual disclosing, identified as experiencing, or at risk of family violence

q48e. Respond appropriately to children and young people disclosing, identified as experiencing, or at risk of family violence q48f. Respond appropriately to an individual's disclosure that they are perpetrating, or at risk of perpetrating family violence



Barriers to responding to FV

Top 3 barriers:

33% There are not enough referral options

32% I haven't had sufficient training

23% I am not familiar with referral options

Furthermore:

N/A – I have not yet been required to respond to 5% family violence

24% N/A – I have not experienced any barriers

(n=1360)

q50. As part of your work, what are the top 3 barriers for you in responding to family violence? (Multiple Response)

Broader Community Services

Summary results



Support

79%

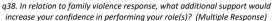
feel that they have enough support in their role to respond to family violence if or when they identify it

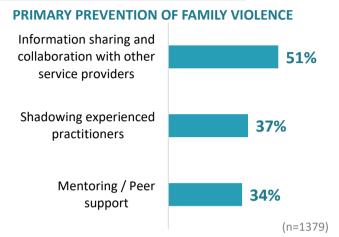
q49. Do you feel that you have enough support in your current role to respond to family violence if or when you identify it?

(n=1173)

Top 3 sources of additional support that would increase confidence in relation to:







q40.In relation to primary prevention of family violence, what additional support would increase your confidence in performing your role(s)? (Multiple Response)



Training



64%

understand that they are required to undertake family violence training as part of their role

q51. Are you required to undertake family violence training as a part of your role(s)?



83%

have completed training in at least one topic in relation to family violence prevention and response

q52. In relation to family violence prevention and response, which topics have you completed training in, and which topics would you like further training on? (Multiple Response)



29%

are **confident that they have had enough training and experience** in relation to **family violence response** to perform their role effectively

q37. In relation to family violence response, how confident are you that you have had enough training and experience to perform your role(s) effectively?



22%

are confident that they have had enough training and experience in relation to primary prevention of family violence to perform their role effectively

q39. In relation to primary prevention of family violence, how confident are you that you have had enough training and experience to perform your role(s) effectively?

(n=1221-1392)

Top 3 topics in which further training is desired:

61%

Multi-Agency Risk Assessment and Management (MARAM)



53%

Working with perpetrators of family violence

52%

Legal issues for family violence

Furthermore:

3%

did not wish to complete training in any of the listed topics

(n=1038)

Broader Community Services

Summary results



Barriers to accessing training and development

Top 3 barriers:

44% Lack of time

39% Cost of study

31% Location of training facility

Furthermore:

11% N/A – I have good access to training

2% N/A – I don't require access to such training

5% N/A – I have not experienced any barriers to such training


<1% Not interested in further training as past experiences have been negative / not useful (n=1350)

q54. Overall, what are the main barriers for you in accessing further training and development in relation to family violence response or prevention? (Multiple Response)

q56. On average, how would you rate your level of work-related stress?



Health and wellbeing



do not experience work-related stress;

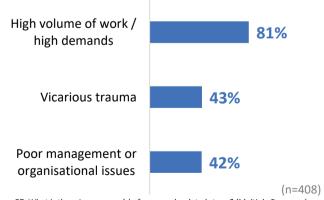
experience low or moderate levels of work-related stress; and

30% experience high, very high or severe levels of work-related stress.

vere levels of work-related stress. (n=1345)

.....

Top 3 causes of work-related stress:



 ${\it q57. What is the primary cause (s) of your work-related stress?} \ ({\it Multiple Response})$

10%

often / always experience resistance or backlash in undertaking their work

(n=1324)

n do you experience resistance or backlash in

Access to support:

91%

Yes – support if I encounter cases of family violence or disclosures

55%

Yes – support if I encounter resistance or backlash

7%

No

(n=1146)

q63. Do you have access to support to assist you if you encounter cases of family violence or disclosures, or resistance or backlash in your work? (Multiple Response)

Furthermore:



61%

find this support to be very or extremely effective

(n=954)

q64. Overall, how effective is this support?