

2019-20 CENSUS OF WORKFORCES THAT INTERSECT WTH FAMILY VIOLENCE

Ť Ť Ť

Broader workforce summary results report for:

Other Community Services

Notes for interpreting results presented in this report

This report presents a summary of the 2019-20 Census findings for respondents who indicated that they held a role within Other Community Services (n=283), in the broader workforce that intersects with family violence in Victoria. The broader workforce is defined as those who are sometimes in contact with victim survivors or perpetrators of family violence and are required to deal with the impacts of family violence, despite this not being a significant focus of their role.

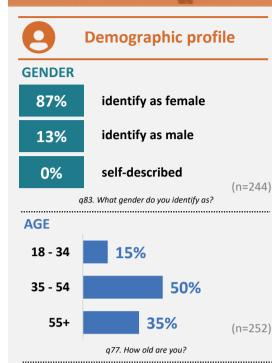
Results have been suppressed where the number of respondents is fewer than 10, and caution should be applied when interpreting results where the number of respondents is low. Care should also be taken with extrapolating results to the population. Results presented as percentages throughout the report may not add up to 100% (particularly where displayed in chart form) due to rounding, or where participants were able to select more than one response.

Although this survey was an attempted census of all employees in the broader workforce, to aid in interpretation of results, the researchers have treated the survey data overall as though it is a quasi-random sample. However, it should be noted that accurate population estimates are not available for Other Community Services due to additional organisation type categories being added into the survey (and subsequently into this report) based on advice received at the sector consultation stage. These additional categories were not accounted for when collating the population estimates, and therefore no confidence intervals may be provided.

This report includes results for individuals who indicated that they worked in Counselling, Employment Services, LGBTIQ Services, Local Council / Local Government, Neighbourhood Houses, Older People (including elder abuse) Services, or Policy, Research and Advocacy.

Other Community Services

Summary results



YEARS OF EXPERIENCE IN CURRENT ROLE



q79. How many years experience do you have working in your current role?

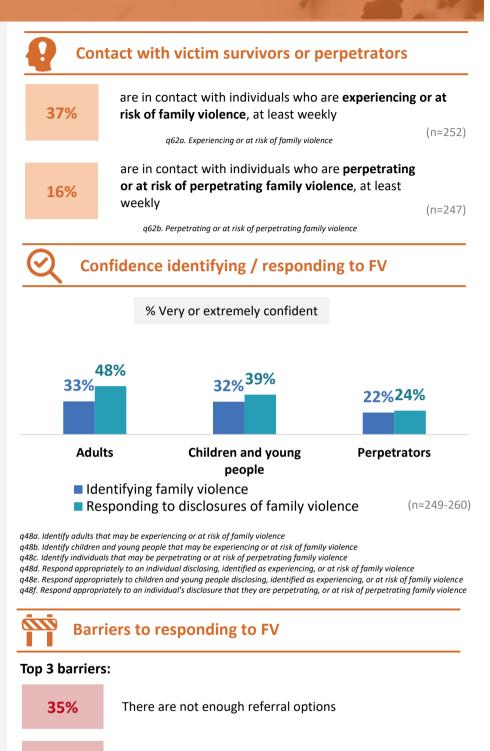




EDUCATION COMPLETED

8%	Year 11 or below
22%	Year 12
23%	Certificate I-IV
27%	Diploma or Advanced Diploma
45%	Bachelor's Degree
27%	Graduate Diploma / Certificate
29%	Postgraduate Degree
1%	PhD (n=252)

q81. Which of the following have you completed? (Multiple Response) Although respondents could select multiple options, the results suggest that not all respondents selected every level of their education.



I haven't had sufficient training

I am not confident dealing with cultural or language barriers that may exist

Furthermore:

22%

27%

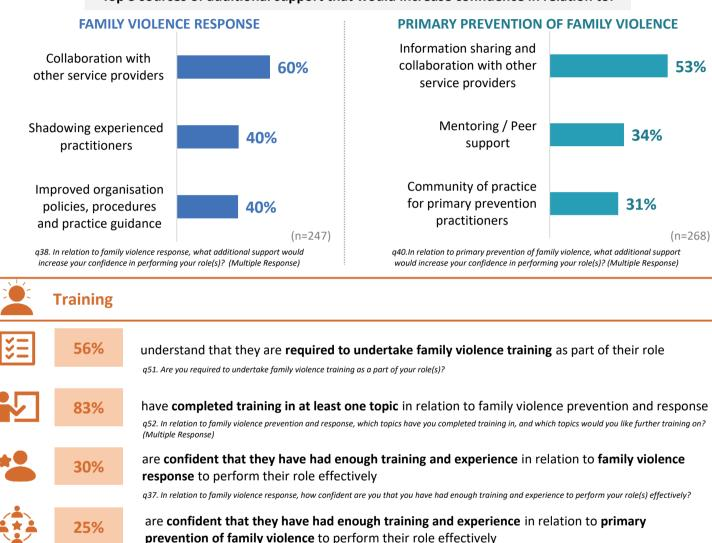
7%	N/A – I have not yet been required to respond to family violence	
26%	N/A – I have not experienced any barriers	(n=264)

q50. As part of your work, what are the top 3 barriers for you in responding to family violence? (Multiple Response)

Other Community Services Summary results

q49. Do you feel that you have enough support in your current role to respond to family violence if or when you identify it? (n=229)

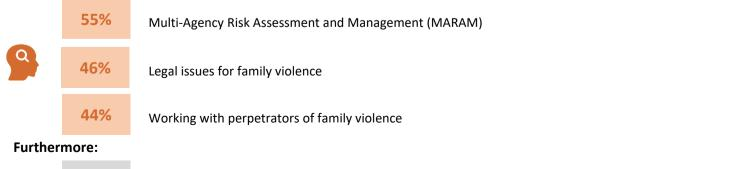
Top 3 sources of additional support that would increase confidence in relation to:



perform your role(s) effectively?

Top 3 topics in which further training is desired:

5%



q39. In relation to primary prevention of family violence, how confident are you that you have had enough training and experience to

did not wish to complete training in any of the listed topics

(n=240-268)

q52. In relation to family violence prevention and response, which topics have you completed training in, and which topics would you like further training on? (Multiple Response)

Other Community Services

Summary results



Barriers to accessing training and development

Top 3 barriers:

44%	Lack of time	
33%	Cost of study	
29%	Location of training facility	
Furthermore:		
15%	N/A – I have good access to training	
2%	N/A – I don't require access to such training	
6%	N/A – I have not experienced any barriers to such training	
0%	Not interested in further training as past experiences have been negative / not useful	(n=256)

q54. Overall, what are the main barriers for you in accessing further training and development in relation to family violence response or prevention? (Multiple Response)

Weilth and weilbeing 2% do not experience work-related stress; 70% experience low or moderate levels of work-related stress; and 28% experience high, very high or severe levels of work-related stress. resperience high, very high or severe levels of work-related stress. (n=257)



Access to support: Yes - support if I encounter cases of 88% family violence or disclosures Yes - support if I encounter 56% resistance or backlash 9% No (n=226) q63. Do you have access to support to assist you if you encounter cases of family violence or disclosures, or resistance or backlash in your work? (Multiple Response) **Furthermore:** find this support to be very or 63% extremely effective

q61. In your role, how often do you experience resistance or backlash in undertaking your work?

q64. Overall, how effective is this support?