# Victorian Employer Skills Survey 2021 Hume Region

The Victorian Skills Authority (VSA) asked businesses about their skills, recruitment and training needs for the Victorian Employer Skills Survey 2021.

Findings from the survey will help the Victorian government identify areas of skills demand, drive innovation across the VET sector and better plan for Victoria's future training needs.

The VSA conducted the survey between August and December 2021. It approached 70,000 businesses and achieved a response rate of 20.5%, with coverage across all industries, business sizes and regions in the state.

D The statistics below reflect the experience of employers across the five key survey domains: Business climate | Skills | Recruitment | Training | Apprentices, trainees and work placements



climate

Despite the global pandemic, many Hume employers adapted to maintain or grow their workforce. Employers had a mostly positive outlook for the year ahead.

Outlook

Predict growth

Remain about the same

Predict contraction

31%

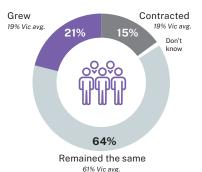
60%

5%

5% Vic avg

#### Workforce

More employers in Hume reported growing their workforce over the past 12 months (compared to the state average).



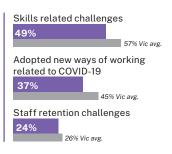
Employers in the Grampians region are optimistic about their future growth. More expected their workforce to remain the same size compared to the state average.

33% Vic avg

56% Vic avg.

#### Impacts of COVID-19

COVID-19 skills-related challenges experienced by employers in the Hume region were lower than the state average.





# COVID-19 presented the most common skills challenge in the past year. More employers are expecting skills shortages in 2022 than in 2021.

#### Skills shortages

One in five employers in Hume are expecting to face skills shortages in 2022. This was similar to the state average.



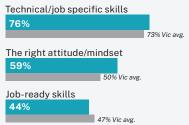
## Skills challenges

The top skills challenges reported by employers were the same across all regions. They were:



#### **Skills needs**

More employers in the region reported needing job-specific skills or workers with the right attitude or mindset compared to the state average.





Indicates state wide average for Victoria





# Most Hume employers had undertaken some recruitment activity over the past year and the majority reported experiencing challenges.

## **Recruitment need**

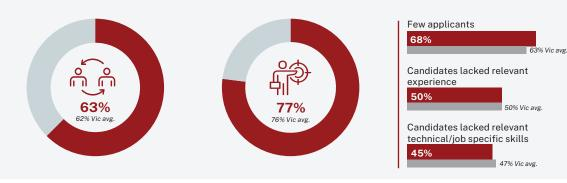
More employers undertook some form of recruitment over the past 12 months, compared to the state average.

## **Recruitment challenges**

The majority of employers in the region reported having difficulties recruiting for particular roles. This was similar to the state average.

#### Type of challenge

The most common challenges faced by employers were related to the number, experience and jobspecific skills of candidates.





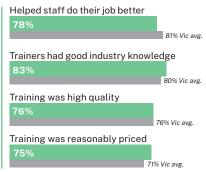
# More than half of Hume employers engaged in some form of training.

## **Engagement in training**

More employers in the region used external training, fewer used internal training and 38% used both (compared to 37% state average).

#### Satisfaction with training

Levels of satisfaction with training were higher than the state average for industry knowledge and price.



## Skillsets

Over three in five employers said they would consider a skillset (micro credential or part gualification) rather than a full qualification to upskill their staff.

> 62% 61% Vic avg





Apprentices,

trainees and

work placements

## **Apprentices and trainees**

Uptake of apprentices and trainees over the past 12 months was higher than the state average.

31%

Apprenticeship

24% Vic avg.

24%

Traineeship 18% Vic avg

assist them in filling the skills pipeline.



Higher proportions of employers in Hume cited lack of suitable applicants as a barrier.

Hume employers continue to make use of apprentices, trainees, and work placements to



21% 17% Vic ave

Does not need more apprentice(s)/ trainee(s) 14%



## Work placement students

Over a quarter of employers (26%) had taken on a work placement student (compared to 21% in Victoria). The most common type of work placement students were:





Indicates state wide average for Victoria

