Information Sharing and MARAM Online Learning System Account Creation and Training Guide – Catholic Schools

This guide is for Education professionals in Catholic schools who would like to enrol in courses related to the information sharing reforms, including the Child Information Sharing Scheme (CISS) and Family Violence Information Sharing Scheme (FVISS).

Log in (existing users) or sign up (new users) to the training platform

Open your web browser (preferably Chrome) and log in or sign up to the Information Sharing and MARAM Online Learning System ('the online learning system') by clicking on this link https://training.infosharing.vic.gov.au

We recommend using a laptop or a desktop computer. Our courses are interactive and may not display correctly on smartphones and tablets.

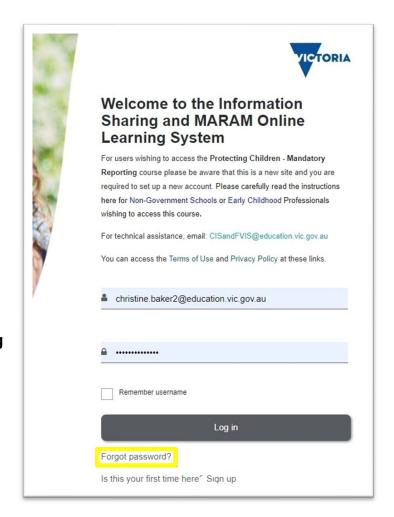
Existing Users - Log in

If you have previously used the online learning system to complete other courses, you will be able to use your existing log in details to enter the system.

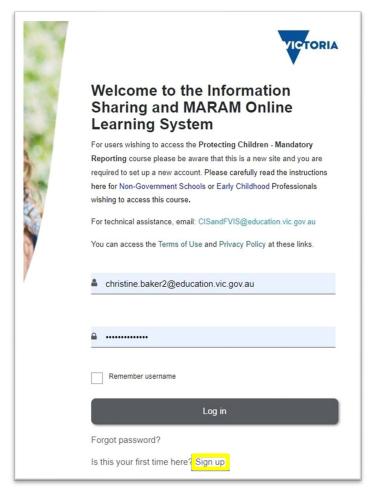
If you have forgotten your log in details, please click **Forgot password?** on the home page.

If you do not receive an email to reset your password, please contact the enquiry line on 1800 549 646 or email CISandFVIS@education.vic.gov.au.

Once you have successfully logged on, scroll down to the **Navigate to a Training Course** instructions below.



New Users - Sign Up



Step 1: You must create a new account if you have not used the online learning system before.

Click on the "Sign up" link under the Log in button to go to the New account set up form.

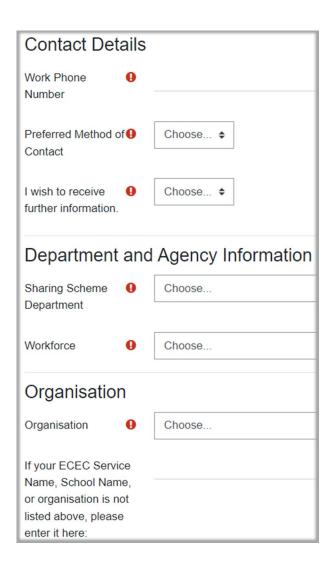
Choose your use	ername a	nd password
Username	0	
		The password must have at least 8 character character(s) such as as *, -, or #
Password	0	
More details		
Email address	0	
Email (again)	0	
First name	0	
Surname	0	
City/town		

Step 2: Choose a username and password.

We recommend using your email address as your username.

You must fill in all the fields flagged with an exclamation mark.

The Department of Education manages personal information in accordance with relevant Victorian privacy law, the *Privacy and Data Protection Act 2014*. For more details, please visit the <u>Privacy Policy</u>.



Step 3: Complete your contact details.

Step 4: Select 'Department of Education' as your Sharing Scheme Department.

This information will help us report on statewide course completions.

Step 5: Select 'Catholic schools and system bodies' as your Workforce.

Step 6: Choose one of the options from this list as your Organisation:

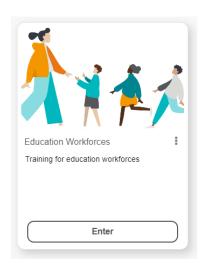
- · Catholic schools Ballarat Diocese
- Catholic schools Melbourne Diocese
- Catholic schools Sale Diocese
- Catholic schools Sandhurst Diocese
- Catholic Diocesan Office Ballarat
- Catholic Diocesan Office Melbourne
- Catholic Diocesan Office Sale
- Catholic Diocesan Office Sandhurst

Step 7: Please enter the school name in the field titled 'If your ECEC Service Name, School Name or organisation is not listed above, please enter it here'.

Navigate to a Training Course

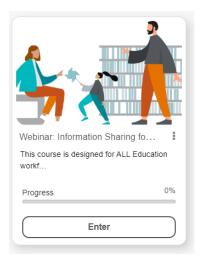
Once you are logged in, go to the Homepage and enter **Education Workforces**.

Choose your course from the following options.



Webinar: Information Sharing for Education Workforces is held online via Webex. This webinar is designed for ALL Education workforce staff, including leaders and professionals who need a detailed operational understanding of the information sharing reforms.

This webinar will take around 3 hours.



eLearn: Education Leaders is an online multimedia eLearning course designed for education workforce professionals who are responsible for personnel impacted by the information sharing reforms and who will play a role in the change management process.

You can work through the modules at your own pace, at any time.

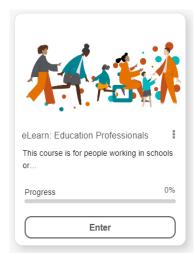
The eLearn consists of five modules, which each take around 25 minutes to complete. The entire course will take around 2 hours.



eLearn: Education Professionals is an online multimedia eLearning course designed for people working in schools or education and care services who are likely to share information and require a detailed operational understanding of the reforms.

You can work through the modules at your own pace, at any time.

The eLearn consists of six modules, which each take around 25 minutes to complete. The entire course will take around 3 hours.

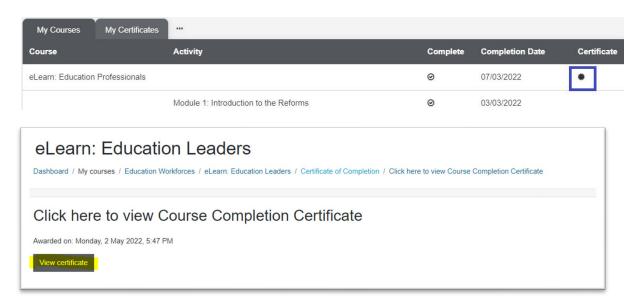


Post-Webinar/eLearn Survey

We encourage you to complete the Post-Webinar or eLearn Survey. Please note that you do not have to complete the survey to receive your Certificate of Completion.

Certificates

Certificates are available within 24 hours of course completion. You can download a certificate from your My Dashboard page or from the Course information page.



More information

Phone: 1800 549 646

Email: <u>CISandFVIS@education.vic.gov.au</u> More Information: <u>www.infosharing.vic.gov.au</u>

Frequently Asked Questions